









PROGRAM OVERVIEW

The Youth BEST Program is a four-hour course administered at schools and community sites to students in the 4th to 7th grades.

There is no cost to sites or students for the program. Bike Utah provides trailed instructors, bicycles, helmets and all necessary equipment for the program. This allows for sites and students to participate regardless of financial access



The BEST curriculum addresses the benefits of riding a bicycle, rules of the road, helmet fitting, and bicycle safety checks as well as building confidence.

The program is administered statewide all year long. It seeks to accommodate the unique needs at schools and sites of various sizes, locations, and climates.

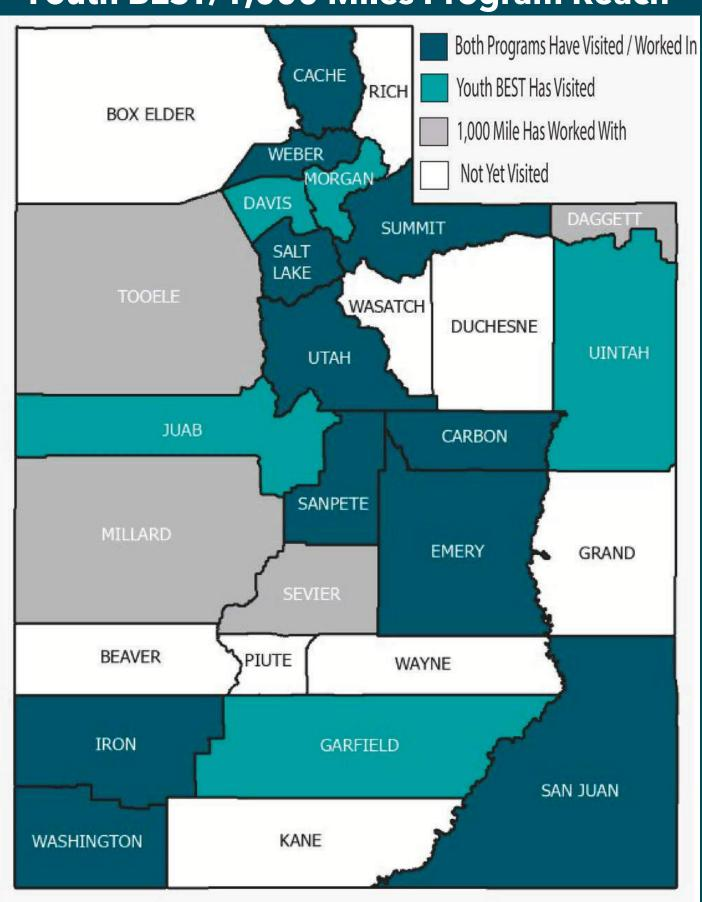




PROGRAM GOALS

The goal of the Bicycle
Education and Safety
Training (BEST) Program is
to increase safe ridership
among children and their
families. We want to see
more kids and families
safely enjoying bikes and
active transportation!

Youth BEST/1,000 Miles Program Reach



"My son is 10 and was afraid of learning to ride a bike, never wanted to. He tried it with Bike Utah at his school because they were so nice. Within 3 days he was riding with no training wheels and finally begging for a bike! We went out and got him one and he's been on it every day since."

- Wright Elementary School
Parent

Although we think it's a great start, kids need more than just our four hour program to keep them riding.

Communities with safe, interconnected networks of bike lanes, paths, and trails provide the access and safety required to keep young folks and their families riding. Through a continued partnership and resource sharing with Bike Utah's 1,000 Mile

Campaign, Bike Utah is supporting the development of those spaces in every county in Utah!



PROGRAMINATION OF THE PROGRAM OF THE





3,749 students were educated through our program at 51 sites around Utah.



71% increase in bicycle safety knowledge and 90% of students participated on rides on the roads of their schools' neighborhoods



26.2% increase in bicycling at participating schools.



52% of parents/guardians reported that their student is more interested in bicycling or walking to school post programming.



229 kids had the opportunity to learn how to ride a bicycle

"My student loved this program and talks about it often. He learned a lot of safety tips and can explain them well."

- Three Falls Elementary School parent





DETAILED OUTCOMES & DATA

Parent Surveys

PARENT SURVEYS INCLUDE QUESTIONS ADDRESSING BARRIERS TO CYCLING, WILLINGNESS TO LET THEIR STUDENT BIKE TO & FROM SCHOOL & THEIR STUDENT'S INTEREST IN CYCLING.

Grade level of student participants:

4th grade: 13.1% 5th grade: 57.1% 6th grade: 14.3% 7th grade: 8.3% Other: 7.1%

How far does your child live from school?

Less than 1/4 mile: 13.1% 1/4 to 1/2 mile: 14.3% 1/2 to 1 mile: 13.1% 1 to 2 miles: 20.2% More than 2 miles: 39.3% Don't know: 1.6%

Does your student EVER walk or bike to school?

Yes: 38.1% No: 61.9%

Prior to Youth BEST Program, has your student asked to walk or bike to school in the last year?

Yes: 51.2% No: 48.8%

After the bicycle education course, has your student shown any increased interest in walking or biking?

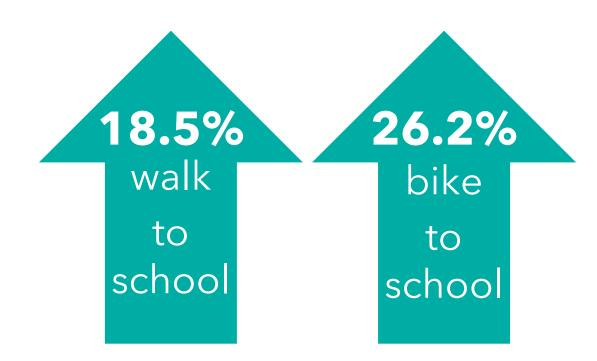
Yes: 52.4% No: 47.6%

As a result of your student's participation in the Youth BEST Program, have you or any other members of your household been more interested in bicycling or walking?

Yes: 52.4% No: 47.6%

Transportation Counts

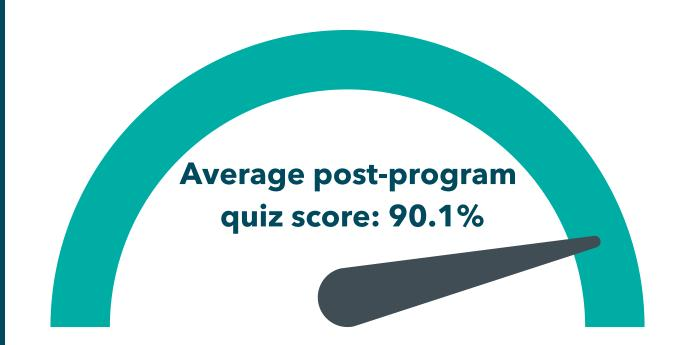
TEACHERS AND SITE COORDINATORS COMPLETE A PRE TALLY DURING THE FIRST WEEK OF YOUTH BEST AND POST TALLY AT LEAST ONE WEEK AFTER PROGRAMMING.



The week following the BEST program, there was an increase in the number of students who biked & walked to school.

Student Quizzes

PRE- AND POST-PROGRAM QUIZZES ARE COMPLETED BY ALL PARTICIPANTS IN ORDER TO ASSESS THE EFFECTIVENESS OF THE PROGRAM. THIS ASSESSMENT LOOKS AT UNDERSTANDING SAFE BICYCLING CONCEPTS.



Average pre-program quiz score: 52.5% Percent change in quiz score: +71.7%



DETAILED OUTCOMES & DATA

Schools & Programs Where the Youth BEST Program was Administered

Mercy Housing Community Center - Kaysville Camp GLOSS- Park City Salt Lake Arts Academy- Salt Lake City Wright Elementary- West Valley Tolman Elementary- Bountiful Copper Hills Elementary- Magna West Valley Elementary- West Valley Whittier Elementary- Salt Lake City Garfield School- Salt Lake City Horizon Elementary- Washington Valley Academy- Hurricane Uintah Middle School-Vernal North Sanpete Middle School- Moroni San Rafael Middle School- Ferron Wellington Elementary- Wellington Santa Clara Elementary- Santa Clara Hurricane Elementary- Hurricane Backman Elementary- Salt Lake City Three Falls Elementary- Hurricane Coral Canyon Elementary- Washington Morningside Elementary- Salt Lake City Hurricane Intermediate- Hurricane Freedom Prep Academy- Provo Bluff Elementary- Bluff Elizabeth Academy- Salt Lake City Escalante Valley Elementary- Beryl Shadow Valley Elementary- Ogden CCID Charter School- Providence Wasatch Elementary- Salt Lake City Timpanogos Elementary- Provo Buffalo Pointe Elementary- Syracuse Cedar North Elementary - Cedar City Bryce Valley Elementary- Tropic Red Cliffs Elementary- Nephi Davis Elementary- Vernal Kay's Creek Elementary- Kaysville

Centennial Elementary- Orem

Mountain Green Middle School- Mountain Green
Iron Springs Elementary- Cedar City
Bonneville Elementary- Orem

Utah International Charter School- Salt Lake City
Liberty Elementary- Salt Lake City
Ogden YMCA STEM Camp- Ogden

Club Y Junior Varsity Summer Camp- Salt Lake City
Ogden YMCA- Ogden
Leonardo Museum- Salt Lake City
Central City Recreation Center- Salt Lake City
YMCA Taylorsville- Taylorsville



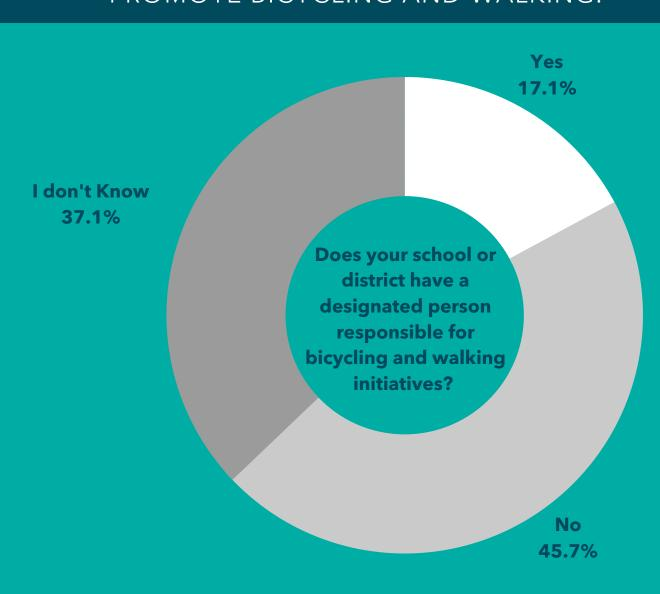


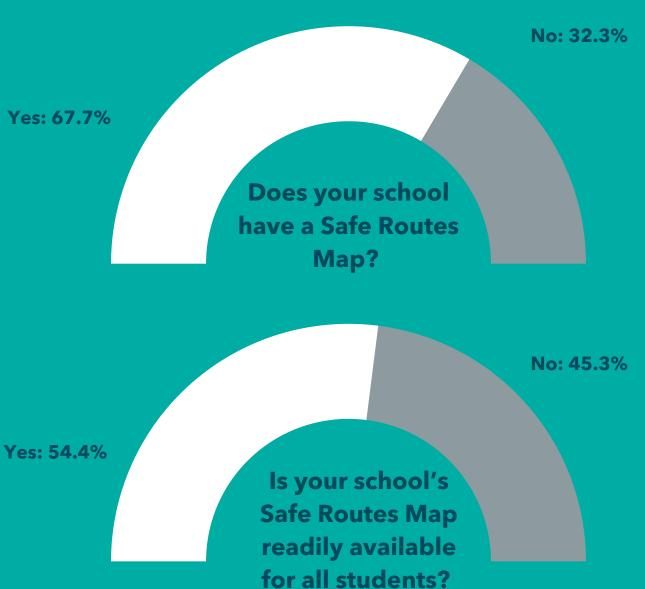
DETAILED OUTCOMES

& DATA

School Bike/Walk Audits

AUDITS ARE COMPLETED BY A MEMBER OF THE ADMINISTRATION, A TEACHER, OR PARENT. THE AUDITS ALLOW US TO UNDERSTAND THE CURRENT SITUATION AT SCHOOLS AND HOW WE CAN BETTER SUPPORT BICYCLING AND WALKING. THIS DATA ALSO SHOWS THAT MANY SCHOOLS ARE NOT ACTIVELY WORKING TO PROMOTE BICYCLING AND WALKING.









No 27%

Yes


43.2%



COMMUNITY OUTREACH EFFORTS



In 2022 Bike Utah launched a new initiative called Level Pedals. The goal of Level Pedals is to engage with communities throughout Utah to learn about their experiences in order to advocate for change together. The BEST team collaborated with the work of Level Pedals and engaged in a wide variety of community engagement activities this year. BEST will continue building these relationships to encourage access to safe riding opportunities for everyone.

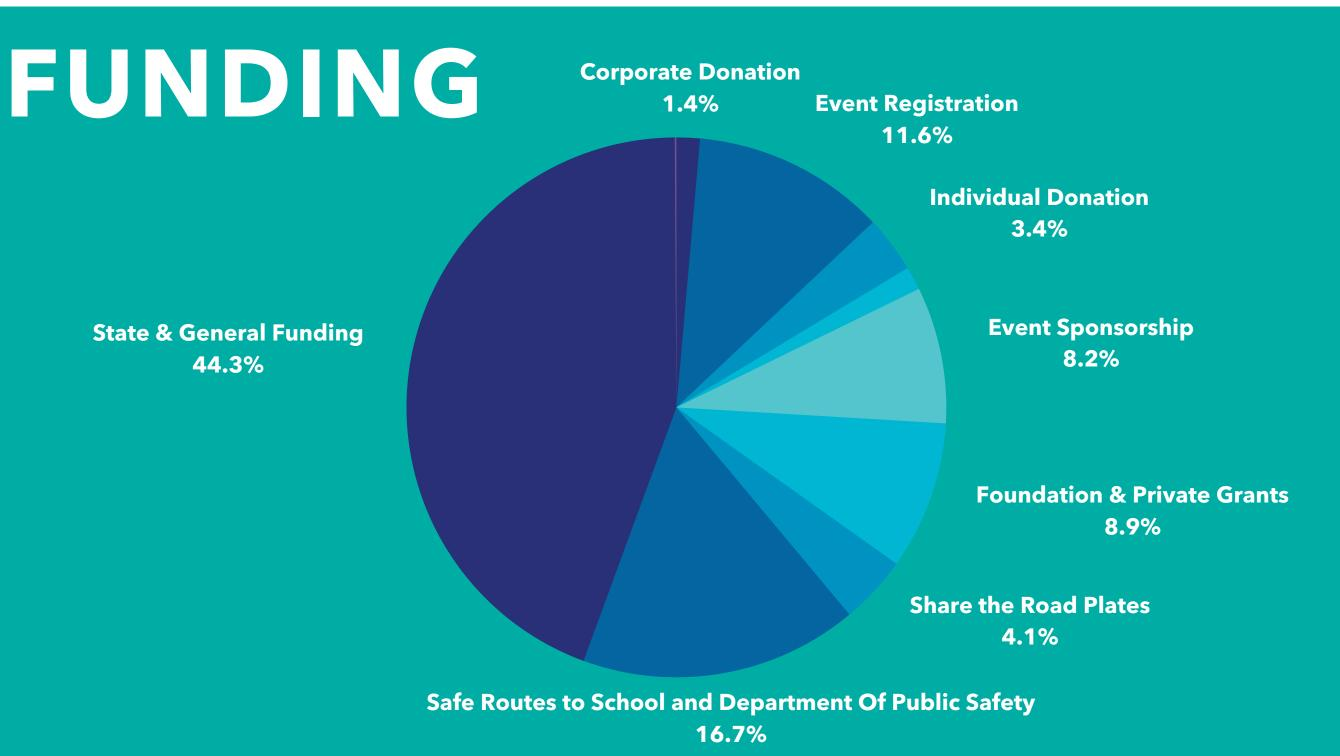




BEST PARTICIPATED IN COMMUNITY OUTREACH AND ENGAGEMENT ACTIVITIES WITH THE FOLLOWING GROUPS THIS YEAR.

Consulate of Mexico
Riding on Insulin
University of Utah
Westminster College
Midweek Mountain Bike Race Series
The Front Climbing Club
Hartland Community 4 Youth and Families
Granger Community Church
Juvenile Justice Services and Provo City School District





2022 Bike Utah Income	
Corporate Donation	\$10,000
Event Registration	\$85,000
Individual Donation	\$25,000
Individual Membership	\$10,000
Event Sponsorship	\$60,000
Foundation & Private Grants	\$65,000
Share the Road Plates	\$30,000
State General Funding - Governor's Office of Economic Opportunity	\$325,000
Safe Routes to School and Department of Public Safety	\$122,000
Interest Income	\$200
Total	\$732,200



FUNDING



BEST Restricted Funds	
State General Funding-Governor's Office of Economic Oppurtunity	\$200,000
Federal Funding-Department of Public Safety	\$122,000
Foundation and Private Grants	\$10,000
Total	\$332,000



EDUCATION TEAM



Ashley Carlson

Youth Education Director



Brigette DunbeckProgram Coordinator



Meaghan FarrellProgram Coordinator



Julia Page Program Coordinator



Seth CaumanProgram Coordinator





SPONSORS

THANK YOU TO OUR GENEROUS GRANT SPONSORS AND DONORS! WE COULD NOT DO THIS WITHOUT YOU!



Utah Department of Transportation Safe Routes to School



SORENSON LEGACY FOUNDATION



Utah Department of Public Safety Highway Safety Office





UNION PACIFIC FOUNDATION









BikeUtah

